

Fall 2020 Diversity Data Report

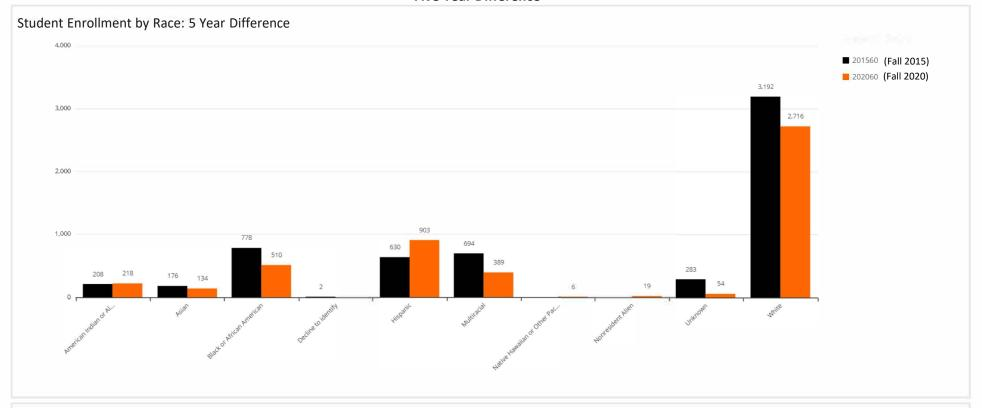
December 16, 2020

Emily T. Cheng, Director of Disability Services and Diversity

Table of Contents

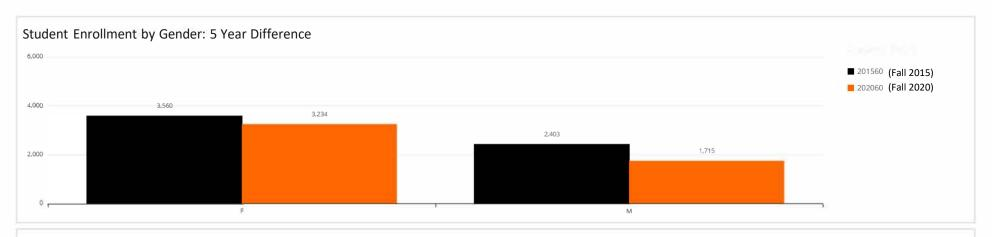
Fall 2020 Student Data: Five Year Difference	3
Fall 2020 Faculty/Staff Data: Three Year Difference	6
Data Highlights	1
2020 Diversity and Inclusion Events/Initiatives	1

Fall 2020 Student Data Five Year Difference



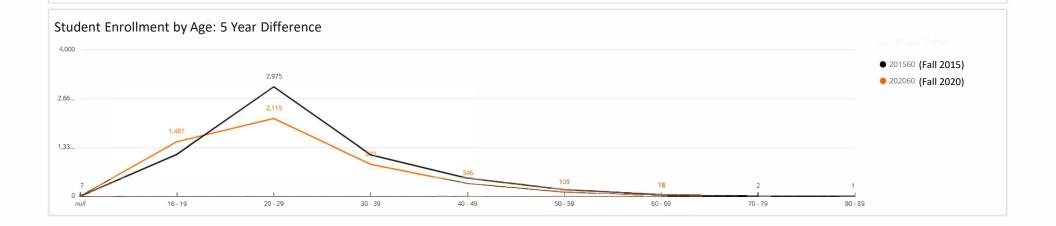
Student Enrollment by	y Race: 5 Year Difference
Staucht Emoninent b	y Macc. 5 rear Difference

	Fall 2015			Fall 2020		
Race/Ethnicity	Student Count			Student Count	Change	% Change
American Indian or Alaska Native	208			218	10	4.80%
Asian	176			134	-42	-23.86%
Black or African American	778			510	-268	-34.449
Decline to identify	2					
Hispanic	630			903	273	43.339
Multiracial	694			389	-305	-43.949
Native Hawaiian or Other Pacific Islander				6		
Nonresident Alien				19		
Unknown	283			54	-229	-80.91%
White	3,192			2,716	-476	-14.91%
Total	5,963			4,949		



Student Enrollment by Gender: 5 Year Difference

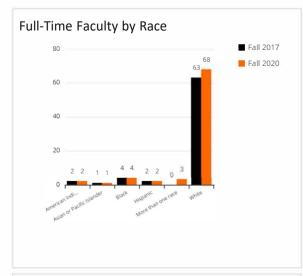
	Fall 2015		Fall 2020			
Gender	Student Count			Student Count	Change	% Change
F	3,560			3,234	-326	-9.15%
М	2,403			1,715	-688	-28.63%

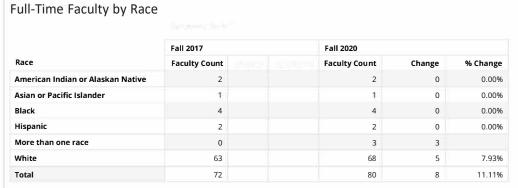


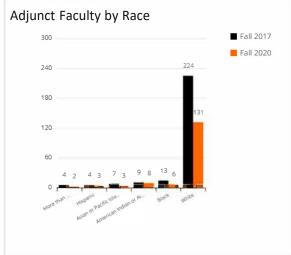
Student Enrollment by Age: 5 Year Difference

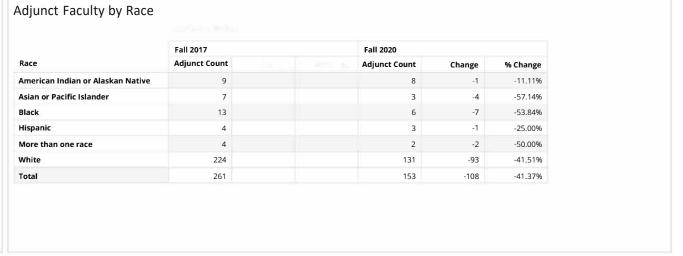
	Fall 2015	Fall 2020		
Age Group	Student Count	Student Count	Change	% Change
Unknown	3	7	4	133.33%
16 - 19	1,141	1,481	340	29.79%
20 - 29	2,975	2,115	-860	-28.90%
30 - 39	1,129	872	-257	-22.76%
40 - 49	493	346	-147	-29.81%
50 - 59	177	108	-69	-38.98%
60 - 69	42	18	-24	-57.14%
70 - 79	2	2	0	0.00%
80 - 89	1			
Total	5,963	4,949		

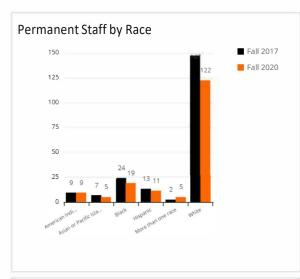
Fall 2020 Faculty/Staff Data Three Year Difference





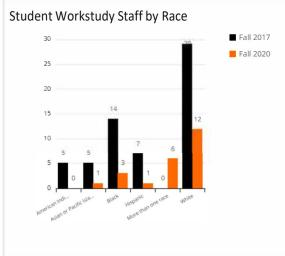






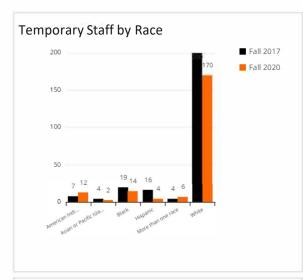
Permanent Staff by Race

Race	Fall 2017	Fall 2020	Fall 2020		
	Staff Count	Staff Count	Change	% Change	
American Indian or Alaskan Native	9	9	0	0.00%	
Asian or Pacific Islander	7	5	-2	-28.57%	
Black	24	19	-5	-20.83%	
Hispanic	13	11	-2	-15.38%	
More than one race	2	5	3	150.00%	
White	147	122	-25	-17.00%	
Total	202	171	-31	-15.34%	



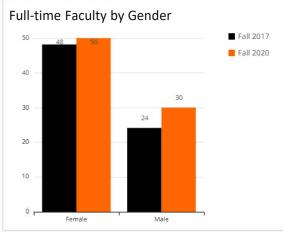
Student Workstudy Staff by Race

Race	Fall 2017	Fall 2017			Fall 2020		
	Student Count		7.5	Student Count	Change	% Change	
American Indian or Alaskan Native	5			0	-5	-100.00%	
Asian or Pacific Islander	5			1	-4	-80.00%	
Black	14			3	-11	-78.57%	
Hispanic	7			1	-6	-85.719	
More than one race	0			6	6		
White	29			12	-17	-58.62%	
Total	60			23	-37	-61.66%	



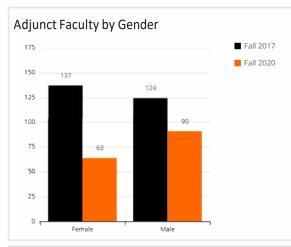
Temporary Staff by Race

	Fall 2017	Fall 2020	Fall 2020		
Race	Temp Count	Temp Count	Change	% Change	
American Indian or Alaskan Native	7	12	5	71.42%	
Asian or Pacific Islander	4	2	-2	-50.00%	
Black	19	14	-5	-26.31%	
Hispanic	16	4	-12	-75.00%	
More than one race	4	6	2	50.00%	
White	200	170	-30	-15.00%	
Total	250	208	-42	-16.80%	



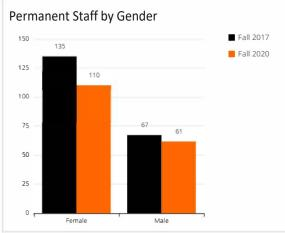
Full-time Faculty by Gender

	Fall 2017	Fall 2017			
Gender	Faculty Count		Faculty Count	Change	% Change
Female	48		50	2	4.16%
Male	24		30	6	25.00%



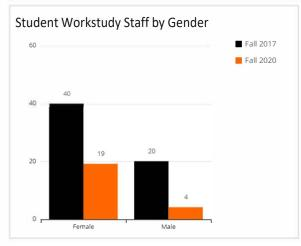
Adjunct Faculty by Gender

Fall 2017		Fall 2020	2020		
Gender	Adjunct Count	Adjunct Count	Change	% Change	
Female	137	63	-74	-54.01%	
Male	124	90	-34	-27.41%	



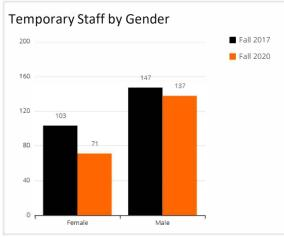
Permanent Staff by Gender

	Fall 2017	Fall 2017			Fall 2020		
Gender	Staff Count			Staff Count	Change	% Change	
Female	135			110	-25	-18.51%	
Male	67			61	-6	-8.95%	



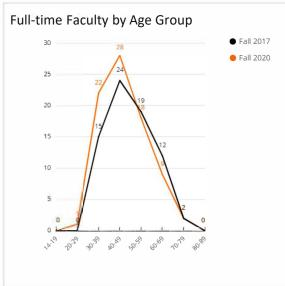
Student Workstudy Staff by Gender

Gender	Fall 2017	Fall 2020	Fall 2020		
	Student Count	Student Count	Change	% Change	
Female	40	19	-21	-52.50%	
Male	20	4	-16	-80.00%	



Temporary Staff by Gender

	Fall 2017	Fall 2020	Fall 2020		
Gender	Temp Count	Temp Count	Change	% Change	
Female	103	71	-32	-31.06%	
Male	147	137	-10	-6.80%	



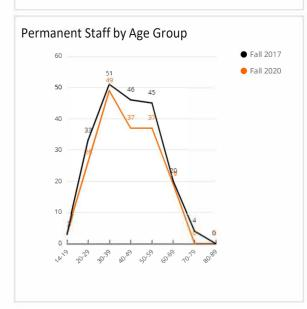
Full-time Faculty by Age Group

	Fall 2017	Fall 2017		Fall 2020		
Age Group	Faculty Count			Faculty Count	Change	% Change
14-19	0			0	0	
20-29	0			1	1	
30-39	15			22	7	46.66%
40-49	24			28	4	16.66%
50-59	19			18	-1	-5.26%
60-69	12			9	-3	-25.00%
70-79	2			2	0	0.00%
80-89	0			0	0	



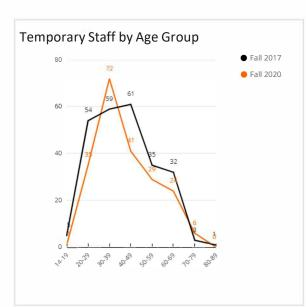
Adjunct Faculty by Age Group

	Fall 2017	Fall 2020	Fall 2020		
Age Group	Adjunct Count	Adjunct Count	Change	% Change	
14-19	0	0	0		
20-29	12	5	-7	-58.33%	
30-39	68	33	-35	-51.47%	
40-49	58	41	-17	-29.31%	
50-59	54	33	-21	-38.88%	
60-69	52	21	-31	-59.61%	
70-79	16	19	3	18.75%	
80-89	Ť	Ť	0	0.00%	



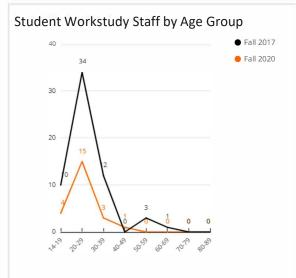
Permanent Staff by Age Group

	Fall 2017	Fall 2017		Fall 2020		
Age Group	Staff Count			Staff Count	Change	% Change
14-19	3			3	0	0.00%
20-29	33			26	-7	-21.21%
30-39	51			49	-2	-3.92%
40-49	46			37	-9	-19.56%
50-59	45			37	-8	-17.77%
60-69	20			19	-1	-5.00%
70-79	4			0	-4	-100.00%
80-89	0			0	0	



Temporary Staff by Age Group

Age Group	Fall 2017		Fall 2020		
	Temp Count		Temp Count	Change	% Change
14-19	5		1	-4	-80.00%
20-29	54		35	-19	-35.18%
30-39	59		72	13	22.03%
40-49	61		41	-20	-32.78%
50-59	35		29	-6	-17.14%
60-69	32		24	-8	-25.00%
70-79	3		6	3	100.00%
80-89	1		0	-1	-100.00%



Student Workstudy Staff by Age Group

Age Group	Fall 2017		Fall 2020			
	Student Count			Student Count	Change	% Change
14-19	10			4	-6	-60.00%
20-29	34			15	-19	-55.88%
30-39	12			3	-9	-75.00%
40-49	0			3	1	
50-59	3			0	-3	-100.00%
60-69	1			0	-1	-100.00%
70-79	0			0	0	
80-89	0			0	0	

Data Highlights

Students

- Increased enrollment numbers of the following groups:
 - Hispanic students (+43%)
 - Age group 16-19 (+30%)
 - American Indian or Alaska Native (+5%)

Faculty

- Increased employment numbers of the following groups:
 - Age group 30-39 (+47% in Full-time Faculty)
 - Age group 70-79 (+19% in Adjunct Faculty)
 - Age group 40-49 (+17% in Full-time Faculty)
 - o Females (+4% in Full-time Faculty)

Staff

- Increased employment numbers of the following groups:
 - More than One Race (+150% in Permanent Staff)
 - Age group 70-79 (+100% in Temporary Staff)
 - American Indian or Alaska Native (+71% in Temporary Staff)
 - More than One Race (+50% in Temporary Staff)
 - o Age group 30-39 (+22% in Temporary Staff

2020 Diversity and Inclusion Events/Initiatives

Date(s)	Event/Initiative	Strategic Plan	OSU-OKC Leader(s)
	Name	Alignment Area(s)	
January 16	Choctaw Nation Career Development Office Open House	Community Relevance	Choctaw Nation Career Development Office
January 17	Accessibility Awareness for Faculty/Staff Course Launch (in Canvas)	Student Success and Employee Excellence	Disability Services and Diversity
January 28	Connections Transition Fair for Students with Disabilities	Community Relevance	Disability Services and Diversity, Recruitment
January 31	Led Diversity Workshop at National Cowboy Museum	Community Relevance	Disability Services and Diversity
February 3	Diversi-FIVE: Implicit Bias	Student Success and Employee Excellence	Disability Services and Diversity
February 5	Lunch and Learn Sign Language Interpreter Community Professional Development Workshops	Community Relevance	Disability Services and Diversity
February 11	Oklahoma Department of Rehabilitation Services (DRS) Career Expo	Community Relevance	Disability Services and Diversity, Recruitment
February 12	Project Students Overcoming Academic Roadblocks (SOAR) Open House	Student Success	Project SOAR

Date(s)	Event/Initiative	Strategic Plan	OSU-OKC Leader(s)
	Name	Alignment Area(s)	
February 12	Guest Lecture on disability awareness issues in CVSS 1113:	Student Success and Community Relevance	Academics, Disability Services and Diversity
	Victim Services class		
February 13	Diversi-FIVE: That's an Adorable Dog, Can I Pet it?	Student Success and Employee Excellence	Disability Services and Diversity
February 19	TRIO College Day Fair	Community Relevance	Upward Bound
February 20	Exploring Gender- Neutral Language Workshop	Student Success and Employee Excellence	Disability Services and Diversity
February 21	Absentee Shawnee Tribal Behavioral Health Native Connections College Fair	Community Relevance	Recruitment
February 27	Nancy Randolph Davis Day Gathering	Community Relevance	Black Student Association (BSA), Student Engagement
March 10 & 12	Communication Techniques for a Variety of Students and Learners Workshop	Student Success and Employee Excellence	Campus Events, Disability Services and Diversity
March 12	Bethlehem Star College and Career Fair	Community Relevance	Recruitment
March 13	Diversity Workshop with President's Leadership Council (PLC)	Student Success	Disability Services and Diversity, Student Engagement

Date(s)	Event/Initiative	Strategic Plan	OSU-OKC Leader(s)
	Name	Alignment Area(s)	
April 15-22	"I am DiversityI	Student Success	Disability Services
	am Strength"		and Diversity
	Engagement		
	Questionnaire		
July 9	ServSafe class in	Community Relevance	Campus Event
	Spanish		Services
	language		
	(utilized OSU-		
	OKC event		
	space)		
July 29	Mental Health	Student Success,	Campus Events
	First Aid	Employee Excellence,	
	Training	Community Relevance	
August 27	Diversi-FIVE:	Student Success	Disability Services
	Equality vs.	and Employee	and Diversity
	Equity	Excellence	
September 3	Diversi-FIVE:	Student Success	Disability Services
	Acceptance – a	and Employee	and Diversity
	Practical	Excellence	
	Perspective		
September 10	Wzhitawen	Community	Recruitment
	College and	Relevance	
	Career Fair		
September 30-October	"How do <i>you</i>	Student Success	Disability Services
8	create diversity	and Employee	and Diversity
	and inclusion at	Excellence	
	OSU-OKC?"		
	Engagement		
	Questionnaire		
October 14	Hispanic	Student Success,	Student
	Heritage Month	Employee	Engagement
	Roundtable	Excellence, and	
	Discussion	Community	
		Relevance	
November 10	Diversi-FIVE	Student Success	Disability Services
	Portraits:	and Employee	and Diversity
	Student Portrait	Excellence	
	– Tamala Young		

Date(s)	Event/Initiative Name	Strategic Plan Alignment Area(s)	OSU-OKC Leader(s)
November 16-19	Native Art	Community Relevance	Campus Event Services
November 18	Mental Health Awareness	Student Success, Employee Excellence, Community Relevance	Campus Event Services
November 19	Youth Leadership Council (utilized OSU-OKC event space)	Community Relevance	Campus Event Services
December 1	Diversi-FIVE Portraits: Student Portrait – Anthony Bollman	Student Success and Employee Excellence	Disability Services and Diversity
Ongoing throughout year	English as a Second Language (ESL) Classes (utilized OSU-OKC event space)	Community Relevance	Campus Event Services
Ongoing throughout year	GED Classes (utilized OSU-OKC event space)	Community Relevance	Campus Event Services
Ongoing throughout year	Victims Impact Panel (utilized OSU- OKC event space)	Community Relevance	Campus Event Services
Ongoing throughout year	Multi-Cultural Toastmasters (utilized OSU-OKC event space)	Community Relevance	Campus Event Services

Date(s)	Event/Initiative	Strategic Plan	OSU-OKC Leader(s)
	Name	Alignment Area(s)	
Ongoing throughout year	Co-Parenting Classes in English and Spanish languages (utilized OSU-OKC event space)	Community Relevance	Campus Event Services
Ongoing throughout year starting Fall	Center for Social Innovation	Community Relevance and Student Success	Center for Social Innovation